

TNFL01

Air Traffic and Air Transportation Flygtrafik och flygtransporter

lecturer: Christiane Schmidt

course webpage: http://webstaff.itn.liu.se/~chrsc91/teaching/f22/tnfl01/



Before we get started with lots of course information, let us start with a round of introductions:

- •Who are you?
- •Why did you choose to study FTL?
- •What do you expect from this course?
- •What job would you like to have after your studies?

Recording ok?

Course information



- Lectures and self-study
- Assignments:
 - Individual/groups
 - Written report and oral presentation (presentation for one group per topic in general)
 - Written opposition
 - Evaluated
- Seminars for presentation
- Guest lectures
- Information on home page webstaff.itn.liu.se/~chrsc91/teaching/f22/tnfl01/ or lisam class room
 - **→**News
 - →Slides (password-protected on homepage, password:

WrightBrothers1903)

- **→**Course information
- →Homework sets
- Note: this class gives an overview over various topics related to air traffic, you will learn more details in later classes

Literature

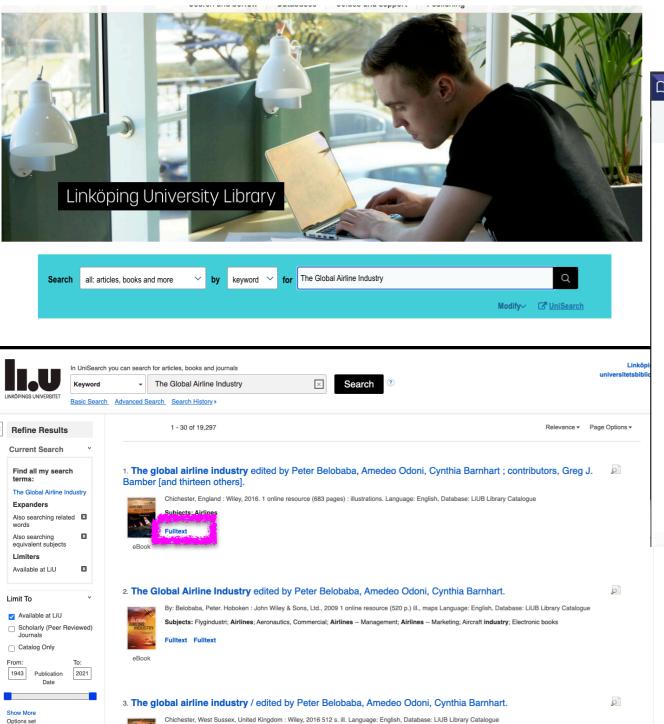


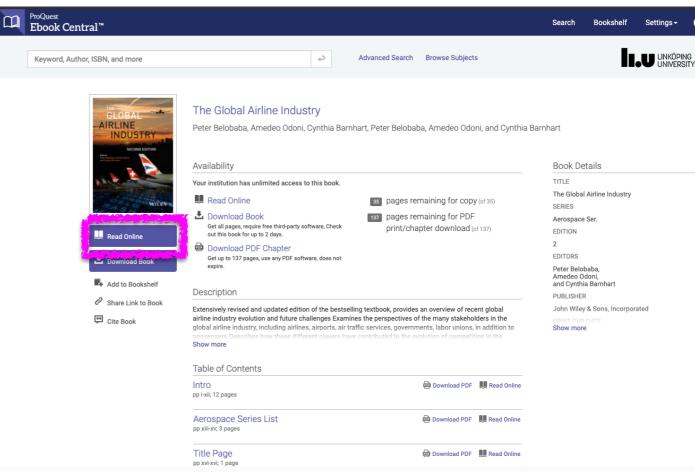
 New course book since 2018: The Global Airline Industry, edited by Peter Belobaba, et al., John Wiley & Sons, Incorporated, 2015. Online version available from LiU library. Linked from the course webpage.

TGAI - Chapter xx



https://liu.se/en/library





Literature



 New course book since 2018: The Global Airline Industry, edited by Peter Belobaba, et al., John Wiley & Sons, Incorporated, 2015. Online version available from LiU library. Linked from the course webpage.

Possible further reading:

TGAI - Chapter xx

Olle Åkerlind och Håkan Örtlund, "The ABZ of Flight Operations".
 Can be bought at Bokakademin or via http://www.flightproc.com/

- Ahmed Abdelghany och Khaled Abdelghany, "Introduction to airline management", from Modeling applications in the airline industry. Linked from the course webpage.
- Lindh A, Andersson T, Värbrand P and Yuan D, "Airport Logistics Integration of ATM and ground processes". Linked from the course webpage.

Note on Distance Mode



• The course takes place in distance mode as I had planned so from the spring and had obtained an ok from the study director



Topic 1: Airlines #1 General Questions

Topic 2: Airlines #2 Management of Resources

Topic 3: Airlines #3 Management of Resources - Four

Successive Aircraft and Crew Planning Problems

Topic 4: Airlines #4 Economical Strategies and Steerage

Topic 5: Airport and Capacity

Topic 6: Collaborative Decision Making

TNFL01, fall 2022

• The deadline for the responsible group is marked for each homework set

LINKOPING
UNIVERSITY
ONIVEROITI

Made	Manday	Tuesday	Mada ada.	Thursday	Esidou
Week #	Monday	Tuesday	Wednesday	Thursday	Friday
33					
34				25.08., 15-17	
				Introduction	
				FTL1	
				New HW1- FTL1	
35	29.8. 13-15	30.8. 13-17	Submisson HW1-	Homework	2.9., 15-17 guest
	Introduction SL3	Topic 1	FTL1	groups must	lecture, Reidar
				be formed by	Svedahl
	New IIIMA CLO	New III//2		15:00	On campus
	New HW1-SL3	New HW2			
36	5.9., 10-12 guest		Submission HW2		9.9., 10-12 + 13-15
	lecture				seminar + questions
	5.9. 13-17				ALL: presentation
	topic 2 New HW3				HW1 (FTL1 + SL3) Feedback HW2
	Submisson HW1-				reeuback nwz
	SL3				
37	12.9., 10-12 +13-	13.9. 10-12	Feedback HW3		16.9., 10-12
	15	seminar+ questions			seminar+ questions
	topic 3	Presentation HW2			Presentation HW3
	Submission HW3	13.9. 13-15 guest			rescitation invo
		lecture			
		13.9. 15-17 guest			
20	40.0.40.42	lecture	Essalles de LIMA		22.0.40.42
38	19.9., 10-12 guest lecture,		Feedback HW4		23.9. 10-12 seminar+ questions
	Kaija Sterner,				Semmar questions
	LFV				
	19.9., 13-17				Presentation HW4
	topic 4 New HW5				22.0 12.15 guest
	New HWS				23.9., 13-15 guest lecture, Emma
					Green, SAS
					online
	Submission HW4				23.9., 15-17 guest
39	26.9., 10-12 +13-	27.9. 13-15 guest	Feedback HW5		lecture 30.9., 10-12 seminar
33	15	lecture, Magnus	T C C C C C C C C C C C C C C C C C C C		+ questions
	topic 5	Molitor,			·
		Transportstyrelsen			
	New HW6 Submission HW5				Presentation HW5
	Submission AVS				30.9., 13-15 guest lecture, Daniel
					Skoglund, Swedavia
					On campus
40	3.10., 10-12 +13-	4.10., 13-15 guest	Feedback HW6		7.10., 10-12 seminar
' 	15 topic 6	lecture, Christoffer Massinger,			+ questions
	topic o	Transportstyrelsen			
		On campus			
	Submission HW6	1			Presentation HW6
41	New HW7 10.10., 10-12	Feedback HW7	12.10., 10-12		
	guest lecture,		seminar +		
	Marcus Öberg,		questions + Quiz		
	Pontarius				
	Submission HW7	1	Presentation	1	
			HW7		
	-				

Change from 2021



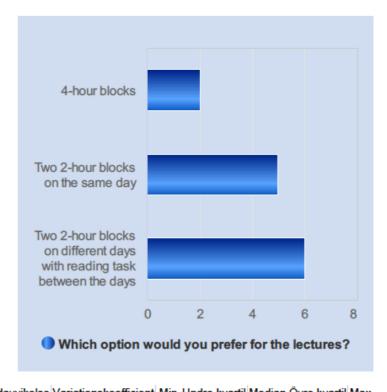
Lecture blocks are quite long (4h or 2x2h)—why?

Each lecture includes "actual lectures" and reading blocks.

I had tried to ask students to prepare the reading before lectures, but about half of the class then came unprepared, and the lecture time was not enough to follow up on that delay, plus, those that did read are frustrated.

15. Which option would you prefer for the lectures?

Which option would you prefer for the lectures? 4-hour blocks	Antal svar 2 (17%)
Two 2-hour blocks on the same day	5 (42%)
Two 2-hour blocks on different days with reading task between the days Summa	6 (50%) 13 (108%)



Which option would you prefer for the lectures?2,310,7532,55 %1,002,002,003,003,00

The third option did not work with the schedule (there is a central scheduling unit) We will test three versions this year:

- 4-hour lecture with integrated reading blocks (August 30)
- Recorded lecture with reading blocks, I'll be available for questions in the last two hours of the reserved lecture time (September 5)
- Two 2-hour blocks on the same day with integrated reading blocks (September 12)

Then you can vote how to handle the remaining 4-hour and 2x2-hour block lectures.

The deadline for the responsible group is marked for each homework set

IKOPING
IIVFRSITY

Pre-recorded
lecture with
online
question time
(available
online in week 35)
•

14/	Mander	Tuesda	Madaaada	Thursday	Friday
Week #	Monday	Tuesday	Wednesday	Thursday	Friday
33					
34				25.08., 15-17	
				Introduction	
				FTL1	
		And the same of th		New HW1- FTL1	
35	29.8. 13-15	30.8. 13-17	Submisson HW1-	Homework	2.9., 15-17 guest
33	Introduction SL3	Topic 1	FTL1	groups must	lecture, Reidar
		Commence of the same	A CONTRACTOR OF THE PARTY OF TH	be formed by	Svedahl
			Control of the Contro	15:00	On campus
	New HW1-SL3	New HW2	The second second		
36	5.9., 10-12 guest		Submission HW2	C. C	9.9., 10-12 + 13-15
30	Josturo		34511133101111112	The state of the s	seminar + questions
	5.9. 13-17				presentation
	topic 2				HW11711+SL3)
	Kew hws				Feedback N. V2
	Submisson HW1-				
37	12.9., 10-12 +13-	13.9. 10-12	Feedback HW3		16.9., 10-12
37	15	seminar+ questions			seminar+ questions
	topic 3	103 Santa Biolina Com	alkin on the time of the	The was the said	ATOME LEADING
	New mober	Presentation HW2			Presentation HW3
	Submission HW3	13.9. 13-15 guest			
		lecture 13.9. 15-17 guest			
		lecture			
38	19.9., 10-12	i cotai c	Feedback HW4		23.9. 10-12
	guest lecture,				seminar+ questions
	Kaija Sterner,				
	LFV 19.9., 13-17				Presentation HW4
	topic 4				Presentation HW4
	New HW5				23.9., 13-15 guest
					lecture, Emma
					Green, SAS
	Cubmission IIIA/A				online
	Submission HW4				23.9., 15-17 guest lecture
39	26.9., 10-12 +13-	27.9. 13-15 guest	Feedback HW5		30.9., 10-12 seminar
	15	lecture, Magnus			+ questions
	topic 5	Molitor,			
	Novellanc	Transportstyrelsen			December 1994
	New HW6 Submission HW5				Presentation HW5 30.9., 13-15 guest
	345111331011111473				lecture, Daniel
					Skoglund, Swedavia
					On campus
40	3.10., 10-12 +13-	4.10., 13-15 guest	Feedback HW6		7.10., 10-12 seminar
I	15	lecture, Christoffer			+ questions
	topic 6	Massinger, Transportstyrelsen			
		On campus			
	Submission HW6		1		Presentation HW6
	New HW7]			
41	10.10., 10-12	Feedback HW7	12.10., 10-12		
	guest lecture, Marcus Öberg,		seminar +		
	Pontarius		questions + Quiz		
	- Cincilius				
	Submission HW7		Presentation	1	
			HW7		

Online lectures

TNFL01 2022

11



Some of the guest lectures will take place on campus, we'll need volunteers for each occasion to help the guest lecturer set up—an opportunity to talk more with them about their job. The first such occasion will be September 2, any volunteers? (This is Reidar Svedahl, he does not use slides, so, only whiteboard and whiteboard markers;))



If you'd still rather read before the lecture:

Reading List TNFL01

Introduction Lecture

TGAI Chapter 1

Topic1

- Read TGAI Chapter 2 until the end of 2.3 (~6 pages)
- Read TGAI Chapter 3 until the end of 3.1 (5 pages)
- Read TGAI Chapter 3.2 until the end of 3.3.4 (11 pages)

Topic 2

- Read TGAI Chapter 7.1 until before 7.1.2.1 starts (9 pages)
- Read TGAI Chapter 7.2 until before 7.2.2 starts (7 pages)

Topic 3

- Read TGAI Chapter 9 until before 9.3.2 starts (5 pages)
- Read TGAI Chapter 10 until before 10.2.3.2 starts (13 pages)

Topic 4

- Read TGAI Chapter 4 until before 4.2.2 starts (8.5 pages)
- Read TGAI Chapter 5.2 until Equation 5.5 (5.5 pages)

Topic 5

- TGAI Chapter 2.4 until the start of 2.4.2 (3.5 pages)
- Read the paper AIRPORT LOGISTICS – INTEGRATION OF ATM AND GROUND PROCESSES by Anna Lindh, Tobias Andersson, Peter Värbrand and Di Yuan
- Watch: https://www.youtube.com/watch?v=aMlkcAZuhHM

Topic 6

Read:

- https://www.eurocontrol.int/publication/airport-collaborative-decision-making-cdm-impact-assessment
- https://www.eurocontrol.int/sites/default/files/publication/files/airport-cdm-manual-2017.PDF
- pages:
 - XIX to XXII
 - to 1-3
 - 2-5
 - 3-1 to 3-3
 - 3-10

Continue watching/reading https://de.slideshare.net/PreziChef/acdm

The Homework Cycle

- LINKÖPING UNIVERSITY
- Per topic one student group will be responsible: I will mark their report and give all students access to my comments, and the students need to present their work.
- Each student group needs to write a report on each homework set, only their opponents will evaluate and critique their work, based on my comments for the responsible student group.
- The responsible opposition group needs to write an opposition until the presentation and act as an opponent at the presentation.
- All other opposition groups need to submit their opposition report one day after the presentation.
- This pattern for all except first homework set.

http://weber.itn.liu.se/~chrsc91/teaching/f22/tnfl01/overview-on-homework-sets-2022.pdf

• 11115 P	atterrior	all except		VOIN SEL.					
• Group	Sign-up: Opponent for	online Gro	UD-SIGNUD- Homework 1-SL3	2022.xlsx (please sign Homework 3	Tup by 01. Homework 4	09.22, 15:0 Homework 5	00; 4-5 peopl Homework 6	e/group) Homework 7
Homework set published on		24.08. Individually, that is, NOT in groups	29.08. Individually, that is, NOT in groups	30.08.	5.09.	12.09.	19.09.	26.09.	3.10.
Group A	Group C	Submission: 31.08. Presentation: 09.09.	Submission: 05.09. Presentation: 09.09.	Submission: 07.09. Feedback: 09.09. Presentation: 13.09. Opposition report: 14.09.	Submission: 15.09. Opposition report: 17.09.	Submission: 22.09. Opposition report and be opponent: 23.09.	Submission: 29.9. Opposition report: 1.10.	Submission:6.10. Opposition report: 8.10.	Submission: 11.10. Opposition report: 13.10.
Group B	Group D	Submission: 31.08. Presentation: 09.09.	Submission: 05.09. Presentation: 09.09.	Submission: 12.09. Opposition report: 14.09.	Submission: 12.09. Feedback: 14.09. Presentation: 16.09. Opposition report: 17.09.	Submission: 22.09. Opposition report: 24.09.	Submission: 29.9. Opposition report and be opponent: 30.9.	Submission:6.10. Opposition report: 8.10.	Submission: 11.10. Opposition report: 13.10.
Group C	Group E	Submission: 31.08. Presentation: 09.09.	Submission: 05.09. Presentation: 09.09.	Submission: 12.09. Opposition report: 14.09.	Submission: 15.09. Opposition report: 17.09.	Submission: 19.09. Feedback: 21.09. Presentation: 23.09. Opposition report: 24.09.	Submission: 29.9. Opposition report: 1.10.	Submission: 6.10. Opposition report and be opponent: 7.10.	Submission: 11.10. Opposition report: 13.10.
Group D	Group F	Submission: 31.08. Presentation: 09.09.	Submission: 05.09. Presentation: 09.09.	Submission: 12.09. Opposition report: 14.09.	Submission: 15.09. Opposition report: 17.09.	Submission: 22.09. Opposition report: 24.09.	Submission: 26.09. Feedback: 28.09. Presentation: 30.09. Opposition report:	Submission:6.10. Opposition report: 8.10.	Submission: 11.10. Opposition report and be opponent: 12.10.
Group E	Group A	Submission: 31.08. Presentation: 09.09.	Submission: 05.09. Presentation: 09.09.	Submission: 12.09. Opposition report and be opponent: 13.09.	Submission: 15.09. Opposition report: 17.09.	Submission: 22.09. Opposition report: 24.09.	Submission: 29.9. Opposition report: 1.10.	Submission: 3.10. Feedback: 5.10. Presentation: 7.10. Opposition report: 8.10.	Submission: 11.10. Opposition report: 13.10.
Group F	Group B	Submission: 31.08. Presentation: 09.09.	Submission: 05.09. Presentation: 09.09.	Submission: 13.09. Opposition report: 14.09.	Submission: 15.09. Opposition report and be opponent: 16.09.	Submission: 22.09. Opposition report: 24.09.	Submission: 29.9. Opposition report: 1.10.	Submission:6.10. Opposition report: 8.10.	Submission: 10.10. Feedback: 11.10. Presentation: 12.10. Opposition report:

Written Explanation of the Homework Schedule



Here: homework-schedule-explanation-TNFL01-2022.pdf

Explanation of the Homework Schedule, TNFL01, fall 2022

In the table, the columns 3-10 indicate the different homework sets. Independent of which group you are in, the first homework set is done individually, shown in the green columns. If you are a FTL1 student, the submission deadline is August 31, otherwise it is September 5. All presentations for this homework set, where each student gives a presentation, take place on September 9. Also, all students will be an oral opponent for another student's presentation.

For homework sets 2-7, all groups need to write a report and an opposition report, but not all need to present and to do an oral opposition. Responsibility for these two things is indicated by:

- Yellow: group is responsible for homework presentation of that homework set
- Blue: group is responsible for the oral opposition of that homework set

Let us assume you signed up for group A. Then you can see in column 2 that your group will always (homework sets 2-7) be the opponent for group C. This means, all your opposition reports will give feedback for group C, in the week in which group C presents, you will do the oral opposition. As group A, you are only interested in the third row of the document:



You are group A, and you are the opponent for group C. The green columns indicate the deadlines for homework 1. Let us look at the other columns:

- The yellow color in the column of homework set 2 indicates that this is the homework that you will present. In the field, you find all deadlines for homework set 2:
 - Submission: 07.09. -this refers to your homework report
 - Feedback: 09.09. –this refers to the feedback you obtain from me and that others can use to base their feedback on
 - Presentation: 13.09. –this refers to the day where you will present your work
 - Opposition report: 14.09. –this is the deadline for your opposition report
- For homework 3, you do not have to give either a presentation or the oral opposition, but you need to submit your report and the opposition report (for group C), the deadlines are given in the 6th column in your row.
- For homework 4, as the blue color indicates, you are responsible for the oral
 opposition (group C is presenting that week), again, the deadlines for report
 submission, opposition report submission and oral report are given in that field.
- For homework 5-7, you do not give a presentation or the oral opposition, but you
 need to submit your report and the opposition report (for group C), the deadlines are
 given in the 8th-10th column in your row.

We look at one other group, let us assume you are in group E. You are interested in the 7th row of the document:



You can see in the second column that you will always be the opponent for group A. Columns 3 and 4 again indicate the individual deadlines for homework set 1.

- Your field in column 5 is blue, this indicates that you are responsible for the oral opposition for homework 2 (group A presents its report on that topic). The deadlines you can find in column 5 are:
 - Submission: 12.09. –this is the deadline for your report on homework set 2
 - Opposition report and be opponent: 13.09.—these are the deadlines for your written opposition report and the date for the oral opposition
- In columns 6-8, we see that you are not responsible for homework sets 3-5, but you
 are given the deadlines for your homework reports (submission:...) and for your
 opposition reports (Opposition report: ...) on the work of group A
- Your field in column 9 is yellow: you are responsible for the presentation of homework set 6. You can find several deadlines:
 - Submission: 3.10. –this is the deadline for your report on homework 6
 - Feedback: 5.10. –this is the day when you get feedback from me that all can use as a base for their feedback
 - Presentation: 7.10. –this is the day of your presentation
 - Opposition report: 8.10. –this is the deadline for your opposition report (for the work of group A)
- Finally, in column 10, we see that you are not responsible for homework set 7, but you are given the deadlines for your homework report (submission:...) and for your opposition report (Opposition report: ...) on the work of group A

The Homework Cycle—Feedback 2021



A written explanation of the homework cycle would be appreciated.

Done, available on lisam here

Instead of one week between report presentation and oral opposition, two weeks would be easier.

Done.

First two homework sets individually, then group work.

This is difficult with the content—all students get different tasks for homework #1, the others are covered by all, so, presentation is not the same as for the first set. The main motivation for that request was that students wanted to know each other before forming groups better (in former years, I took over groups from Mats' course, or had a relatively early sign-up deadline). So, this year I postponed the deadline for signing up for the groups (September 1st, 12:00).

Given the numbers of homework sets, clarify that no minimum report length is required.

I only check content, not length, if you have the content one page is fully enough!

Make clear that students should come to me with any problems in the group.

I can only try to solve any problems, if I know about them—as this does not seem to be clear to all: please contact me in case of any problems (e.g., not all members contribute, some members are hard to reach) as early as possible, such that frustration does not build up.

It is important that you really stand up for yourself at university.

The homework setup worked well, but it was complicated—mostly due to changes because of students stopping their studies.

Please ask if something is still unclear, I know that it is not super easy, but I'm convinced that the homework sets help a lot with your learning progress, so, we will keep the general schedule.

Passing the Course



You need to

- Pass the examination at the end of the term
- Pass the homework sets, that is:
 - Submit a homework report for all homework sets in time (individually for HW#1, in groups for HW#2-7)
 - Present your work on HW#1 orally
 - Present your group work for the HW for which you are responsible (yellow cell in the table)
 - Give an oral opposition for HW#1 (for the student you got assigned)
 - Write an opposition report in your group for HW#2-7
 - Given an oral opposition when you are the responsible opposition group (blue cell in the table)

This course - and me...



TNK051 2018 18

This course - and me...



Communication:

- When I'm direct, there is no intention to be rude
- Paraphrasing a Finnish colleague: "I'm a Finn, so I can be blunt, but no offense is meant unless stated otherwise"
- I do say when something is not correct or the like—the intention is not to be mean, but to give you the necessary starting point to learn.
- That also includes that I don't necessarily perceive something as critique from your side, which for you it clearly is, as "the average Swedish person" is way less direct than me;)

Let's both consider that in communication

This course - and me...



Course:

- In general, as a lecturer I'm here to give you a base for learning, I expect you to be self-reliant (self-study, search for sources, access to content).
- Please ask questions during the course, I assure you, I would like you to do so, but I will answer in my non-Swedish way;) (my tone is what it is...)
- I happily answer questions when you ask for a teams or zoom meeting.
- I also happily answer questions during the lecture, or via email (mailing list).
- Important prerequisite: You must be able to say what is unclear.

BUT: ask whenever something is unclear!

TNK051 2018 2

Feedback from Evaluation of TNFL01 2020/201



Four-hour lectures are long, switch to 2x2 if possible.

Out of 6 four-hour lectures, we now have 3 lectures with 2x2 hours and 3 lectures in a single block of 4 hours (what I could obtain from the schedule planners)—looking forward to your feedback on what works better!

Homework sets do account for only 2 credits, the exam for 4. In the evaluation discussions we agreed to keep it, but to explain it in more detail today.

Preparing the homework is supposed to be a good preparation for the 4-credit exam, that is, if you prepare for the homework sets you simultaneously prepare for the exam. We can take the discussion again in the evaluation, if you think the distribution should be changed. I'm fine to change to 3+3.

Altogether I expect you to invest the time for 6 credits.

Critique in front of all students is perceived to be difficult.

I think critique is a central point of learning—how else do we know what to improve?

And this does not only include mistakes we make ourselves, but we also learn from what others do.

Being able to take critique and then work with it is also an important part of learning.

Moreover, I consider this a necessary preparation for your later job life.

Critique is always directed towards content, not towards a person.

Remind students regularly, that critique is not personal.

Will try my best to do so!

Feedback from Evaluation of TNFL01 2020/2021



Could we match the guest lectures more to what we do in class?

This is difficult to achieve as guest lecturers have a limited availability and I have to use available slots.

Hence, usually there is no flexibility in changing the order of guest lectures.

Information that literature is available online was not given in advance.

I informed the responsible people about this, did you get the information this year?

For online lectures:

- If we have breakout rooms in zoom, remind every one 5-10 minutes before the end, that now reading time should end and students should focus on the questions.
- Use jamboard instead of sharing from my iPad to obtain a more stable connection.

Will do.

Feedback from Evaluation of TNFL01 2020-22



On the positive side:

- Kursinnehållet var relevant till utbildningen, eftersom det gav användbara kunskaper till tentamen och inlämningsuppgifter.
- Föreläsningar och lektioner ansågs vara informationsrika. Föreläsningarna med examinator har varit bra.
- Studenterna anser att kursen är relevant till utbildningen, eftersom den berör flygindustrin.
- Det gick alltid att kontakta examinatorn via e-post vid frågor och funderingar som uppskattades
- Inlämningsuppgifterna var relevanta och lärorika, då de gav användbara kunskaper till tentamen.
- Studenterna har verkligen uppskattat quizen.

The Homework Cycle



- Per topic one student group will be **responsible**: I will mark their report and give all students access to my comments, and the students need to present their work.
- Each student group needs to write a report on each homework set, only their opponents will evaluate and critique their work, based on my comments for the responsible student group.
- The responsible opposition group needs to write an opposition until the presentation and act as an opponent at the presenation.
- All other opposition groups need to submit their opposition report one day after the presentation.
- This pattern for all except first homework set.

http://weber.itn.liu.se/~chrsc91/teaching/f22/tnfl01/overview-on-homework-sets-2022.pdf

• Group sign-up: online <u>Group-signup-2022.xlsx</u>									
1	Opponent for	Homework 1-FTL1	Homework 1-SL3	Homework 2	Homework 3	Homework 4	Homework 5	Homework 6	Homework 7
Homework set published on		24.08. Individually, that is, NOT in groups	29.08. Individually, that is, NOT in groups	30.08.	5.09.	12.09.	19.09.	26.09.	3.10.
Group A	Group C	Submission: 31.08. Presentation: 09.09.	Submission: 05.09. Presentation: 09.09.	Submission: 07.09. Feedback: 09.09. Presentation: 13.09. Opposition report: 14.09.	Submission: 15.09. Opposition report: 17.09.	Submission: 22.09. Opposition report and be opponent: 23.09.	Submission: 29.9. Opposition report: 1.10.	Submission:6.10. Opposition report: 8.10.	Submission: 11.10. Opposition report: 13.10.
Group B	Group D	Submission: 31.08. Presentation: 09.09.	Submission: 05.09. Presentation: 09.09.	Submission: 12.09. Opposition report: 14.09.	Submission: 12.09. Feedback: 14.09. Presentation: 16.09. Opposition report: 17.09.	Submission: 22.09. Opposition report: 24.09.	Submission: 29.9. Opposition report and be opponent: 30.9.	Submission:6.10. Opposition report: 8.10.	Submission: 11.10. Opposition report: 13.10.
Group C	Group E	Submission: 31.08. Presentation: 09.09.	Submission: 05.09. Presentation: 09.09.	Submission: 12.09. Opposition report: 14.09.	Submission: 15.09. Opposition report: 17.09.	Submission: 19.09. Feedback: 21.09. Presentation: 23.09. Opposition report: 24.09.	Submission: 29.9. Opposition report: 1.10.	Submission: 6.10. Opposition report and be opponent: 7.10.	Submission: 11.10. Opposition report: 13.10.
Group D	Group F	Submission: 31.08. Presentation: 09.09.	Submission: 05.09. Presentation: 09.09.	Submission: 12.09. Opposition report: 14.09.	Submission: 15.09. Opposition report: 17.09.	Submission: 22.09. Opposition report: 24.09.	Submission: 26.09. Feedback: 28.09. Presentation: 30.09. Opposition report: 1.10.	Submission:6.10. Opposition report: 8.10.	Submission: 11.10. Opposition report and be opponent: 12.10.
Group E	Group A	Submission: 31.08. Presentation: 09.09.	Submission: 05.09. Presentation: 09.09.	Submission: 12.09. Opposition report and be opponent: 13.09.	Submission: 15.09. Opposition report: 17.09.	Submission: 22.09. Opposition report: 24.09.	Submission: 29.9. Opposition report: 1.10.	Submission: 3.10. Feedback: 5.10. Presentation: 7.10. Opposition report: 8.10.	Submission: 11.10. Opposition report: 13.10.
Group F	Group B	Submission: 31.08. Presentation: 09.09.	Submission: 05.09. Presentation: 09.09.	Submission: 13.09. Opposition report: 14.09.	Submission: 15.09. Opposition report and be opponent: 16.09.	Submission: 22.09. Opposition report: 24.09.	Submission: 29.9. Opposition report: 1.10.	Submission:6.10. Opposition report: 8.10.	Submission: 10.10. Feedback: 11.10. Presentation: 12.10. Opposition report: 13.10

Homework #1



For the first homework set we will split the group:

- Group 1: TNFL01 students with a first name starting with A-J
- Group 2: TNFL01 students with a first name starting K-Z
- Group 3: SL3 students
- Idea:
 - You learn some background information.
 - You start writing directly.
 - You get training and feedback on presentation.

Pick topics on a FCFS basis here: <u>TNFL01-assignment</u> <u>HW1-2022.xlsx</u> (sign up in column H with full name)

Homework #1 - Group 1



At https://www.eurocontrol.int/publication/summary-state-and-airline-responses-covid-19 the reactions of different airlines to the covid 19 pandemic are listed. The pages gives at least weekly updates since March 20.

Your task is to choose one of these airlines and discuss the reactions to the crisis. Possible questions you could discuss: How did the airline initially react? What has changed over time? When was operation stopped, and when and how did the airline restart operation? What is the business model of the airline? Was it always the same? What does the airline focus on? How does the proceeding of the airline in the covid-19 crisis fit into the general focus/business model of the airline? Which lessons can one learn from the crisis? Which changes in routines, technology etc. resulted from the crisis?

You have to look for further necessary information. Please remember to be critical of your sources.

You may also choose an airline not in Eurocontrol's list, in that case you will have to look for all necessary information.

The assignment should be handled separately (that is, each person works on her/his own) and reported as a short memo, maximal 2 pages. No two persons in the class are allowed to chose the same airline, thus, your choice of crash must be approved by the supervisor.

Homework #1 - Group 2



At http://aviation-safety.net/statistics/worst/worst.php?list=worstcoll 100 of the worst plane crashes (in terms of number of fatal casualties) of all times are listed.

Your task is to choose one of these crashes and discuss the procedures, routines and technology of the air traffic system, using the chosen crash as a starting point. Possible questions you could discuss:

How did the crash happen? Why did it happen? Which person/s (if any) acted incorrect? Which technology (if any) failed? How could the crash have been avoided? Which lessons can one learn from the crash? Which changes in routines, technology etc. resulted from the crash? Could the same typ of crash happen today?

You can look for further necessary information. Please remember to be critical of your sources.

The assignment should be handled separately (that is, each person works on her/his own) and reported as a short memo, maximal 2 pages. No two persons in the class are allowed to chose the same plane crash, thus, your choice of crash must be approved by the supervisor.



TGAI - Chapter 1

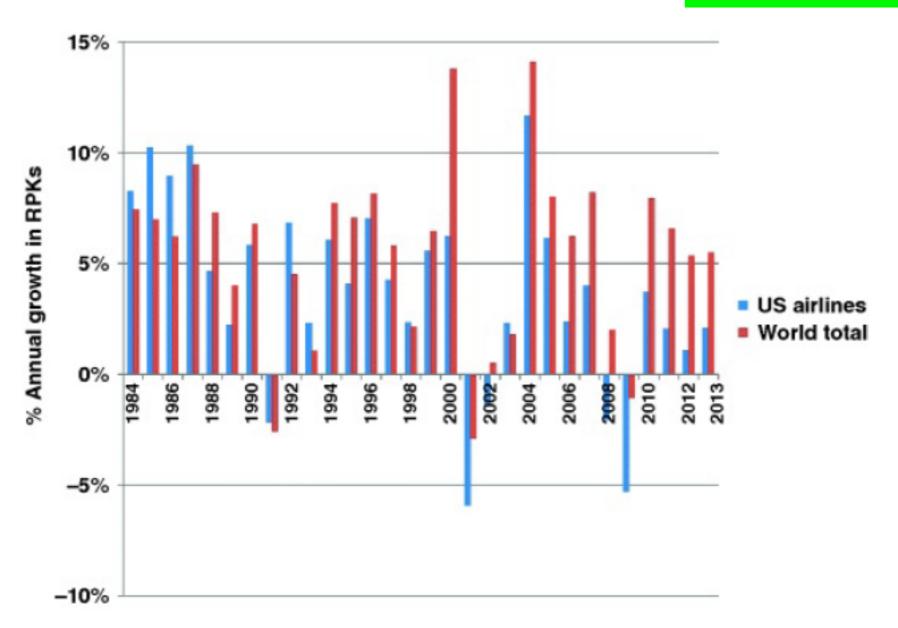


Figure 1.1 Annual RPK growth rates 1984–2013. (Data sources: Air Transport Association; ICAO)

RPK=revenue passenger kilometers (definition later)



Year-on-year change of revenue passenger kilometers(RPKs) in the aviation industry in 2020, by region*



https://www.statista.com/statistics/1106659/coronavirus-impact-aviation-revenue-passenger-kilometers-region/



Chart 1: Global air passenger volumes (RPKs)

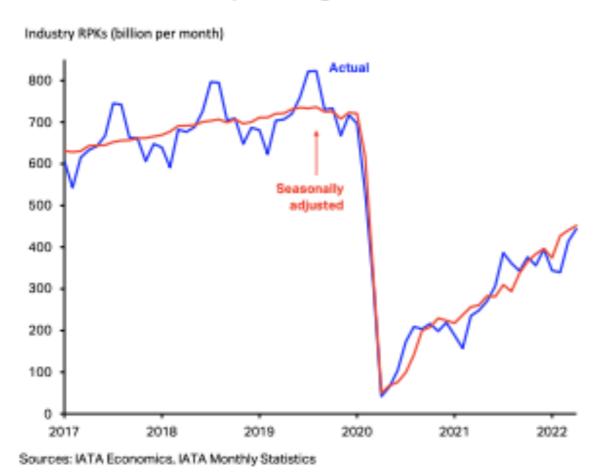
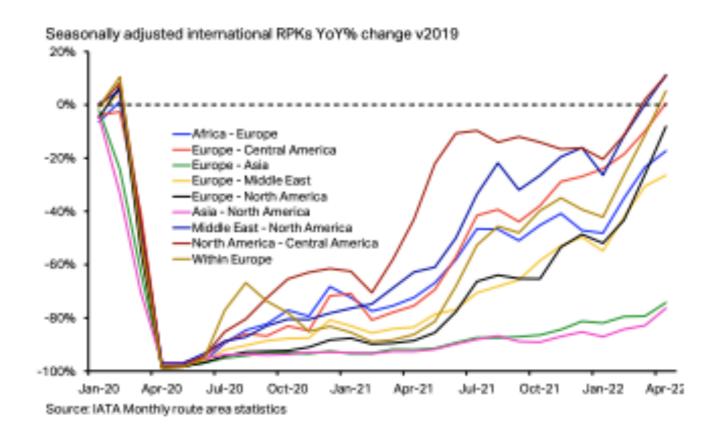


Chart 4: Seasonally adjusted international RPKs, selected routes



Source: https://www.iata.org/economics/



TGAI - Chapter 1

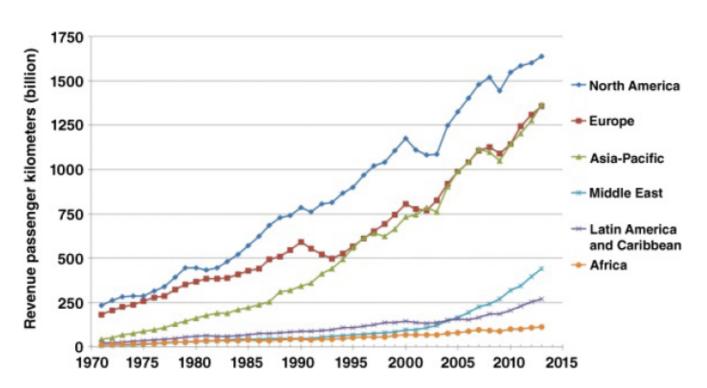


Figure 1.2 Growth of airline passenger traffic by world region. (*Data sources:* ICAO, 1971–2005; IATA, 2006–2013)

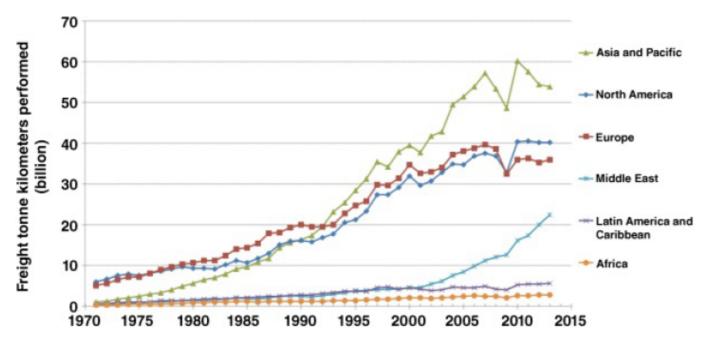
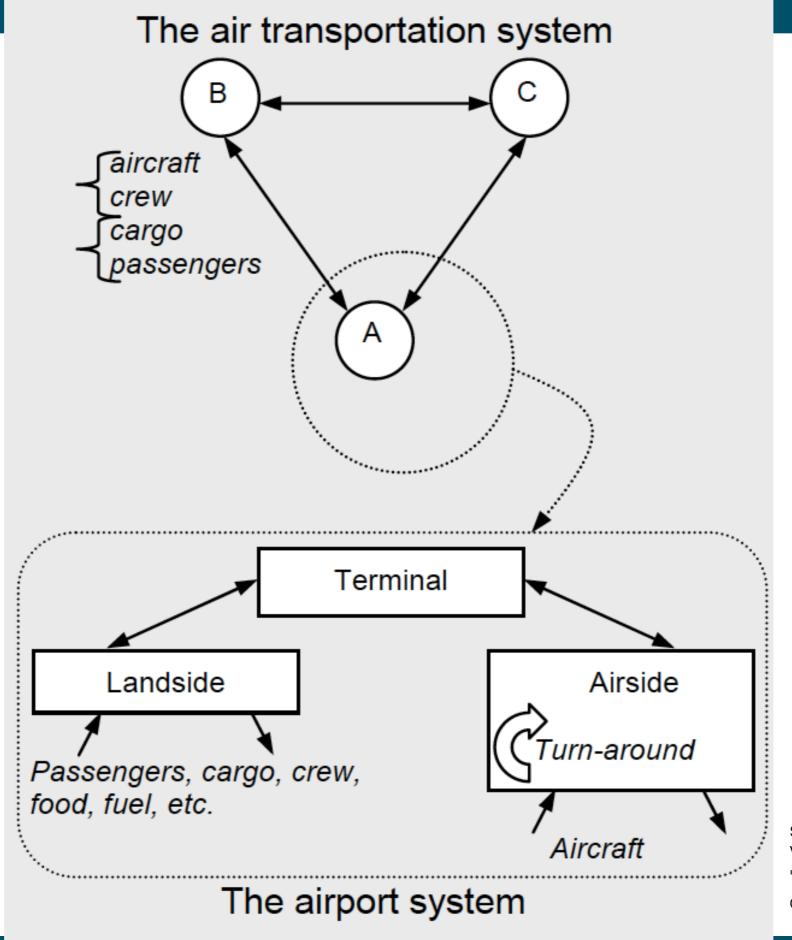


Figure 1.3 Growth of air freight volumes by world region. (*Data sources:* ICAO, 1971–2005; IATA, 2006–2013)





source: Lindh A, Andersson T, Värbrand P and Yuan D, "Airport Logistics – Integration of ATM and ground processes".

Planning in air traffic



- Passengers/goods
 - travel/itinerary
 - planning of goods

Airline

 time schedule, fleet, staff, seeds/tickets, orientation, economies/ finances

Airport

 infrastructure, gate allocation, handling (check in, boarding, refueling, cleaning, etc.)

◆ATM/ATC

 fleet planning, arrival manager (AMAN)/departure manager (DMAN), operational control



Read TGAI Chapter 1 Answer online quiz: https://forms.gle/zDy9NPFTxg1TiMG79